# Minnesota Emergency Response Trailers

**MULTI-STATE PARTNERSHIP** 

PLANNING / POLICY WORKSHOP Monday – Wednesday, February 23-25, 2015

Mike Starkey Emergency Planning Director Minnesota Department of Agriculture 625 North Robert Street St. Paul, MN 55155 Work: 651-201-6286 Cell: 651-755-2721 Michael.Starkey@state.mn.us



Livestock Response Trailer **Dispatching Procedures** Spring 2014







#### What this is

- Trailer to assist with any livestock transportation accidents
- Contains equipment that assists in the handling of animals postincident.
- This trailer is not ٠ for transporting animals.

Sleepy Eye Trailer Sleepy Eye Fire Department

Brown County Dispatch: (507) 233-6720

Trailer Location: Brown Co. Highway Department Highway 14 West of Sleepy Eye Sleepy Eye, MN 56085

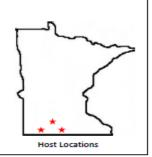
#### How to get it

- Responders will ٠ request the trailer via dispatch
- Dispatch will ٠ contact one of the 3 host agency contacts listed below
- Hosting agency will bring trailer to scene
- Receiving agency will clean and restock the equipment after use Fairmont Trailer

Fairmont Fire Department

Martin County Dispatch: (507) 238-4481

> Trailer Address: 1275 S Hwy 15 Fairmont, MN 56031



#### Questions to ask

- What kind of animal is involved? How many?
- Are they loose? ٠
- What condition are they in?

Worthington Trailer Worthington Fire Department

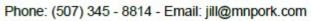
Nobles County Dispatch: (507) 372-8430

Trailer Address 830 2<sup>nd</sup> Ave Worthington, MN 56187

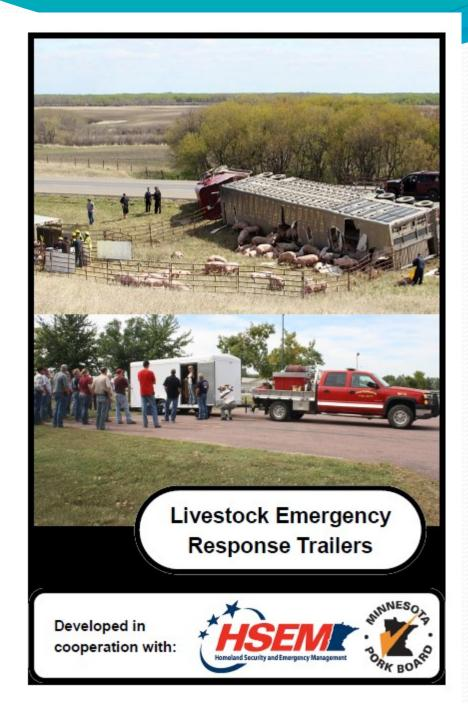
Response Trailer Equipment List			
Item Description	Quantity	Item Description	Quantity
Disposable Coveralls (XXL)	5	Grain Shovel	1
Disposable Coveralls (XXXL)	5	Utility Knife with Blades	1
Leather Gloves (L)	2	Vice Grips	1
Leather Gloves (XL)	2	Bungee Straps (Assortment)	10
Rain Suites (XL)	2	Zip Ties (100 count)	2
Knee Pads (Pair)	2	Tarp (8' x 10')	
Safety Glasses	2	Tarp (12' x 16')	1
Ear Plugs	12	Tarp (20' x 30')	1
Bump Hats	2	Tow Straps	2
Paper Towels	2	25 Foot Chains	6
Trash Bags (5 per box)	1	3/4" Plywood (4' x 8')	4
Flash Light	2	8 foot 4 x 4s	6
Flash Light Batteries	4	Poly Fence Roll (4' x 164')	1
Sledge Hammer - Short Handle	1	Cattle / Horse Halters	8
Sledge Hammer - Long Handle	1	Lariat / Soft Rope	1
Hammer	1	Hog Snares	2
16 Penny Nails	10 lbs.	Rattle Paddles	2
Adjustable Wrench	1	Sort Boards	4
Fencing Wire (1/4 mile role)	1	Bleeding Knife	1
Come-a-Long	1	Cargo Trailer	1
Fencing Pliers	1	Cattle Panels (10 ')	14
Ladder	1	Totes and Tool Box	3
Pliers	1	Small Chain and Snaps	14
Push Broom	1		

#### For more information:

Jill Resler - MPB Director of Education













## Minnesota Chapter 12 Emergency Management

### **12.22 ASSISTANCE, ACCEPTANCE, RULES.**

Subd. 2a. **Volunteer protections.** (a) Individuals who volunteer to assist a local political subdivision during an emergency or disaster, who register with that subdivision, and who are under the direction and control of that subdivision are considered an employee of that subdivision for purposes of workers' compensation and tort claim defense and indemnification.

